

2020-22 Collection

Quality Furniture

Focused for New Build



We have been manufacturing and supplying many of the UK's leading house builders with exemplary quality bedroom furniture since 1993



With a diverse selection of ranges, finishes and sizes, our British made wardrobe solutions will suit any house type.



Our three regional fulfillment centres ensure your projects benefit from nationally consistent product ranges, backed up by regional project management and fulfillment.





Contents



Design and Inspiration








Designed for Living

Taking inspiration from the latest interior design styles, coupled with on trend finishes including sophisticated marble and striking slate, the New Build Interiors product range offers wardrobe solutions to suit all house types.

Whether you require contemporary bedroom storage for apartments, stylish wardrobe solutions for a range of house styles on a specific development, or designer led wardrobes for a small collection of exclusive luxury homes, our portfolio of products will suit even the most discerning of home buyers.

Each range is offered in a number of finishes, with co-ordinated framing options and surrounds, all designed to inspire. Mix woodgrains and matt colours with satin, high gloss and mirrored door options to create bespoke combinations of premium quality, British made wardrobes.




























Our Ranges

New Build Interiors is delighted to offer eight individual wardrobe ranges.

From 'Origin', whose functional bedroom storage solutions are offered in multiple, design led finishes, to 'Optima', which presents the very best in stylish wardrobe storage.

Our ranges have been designed to inspire even the most discerning of clients.











Framed Sliding







Frameless
Bifold &
Hanging

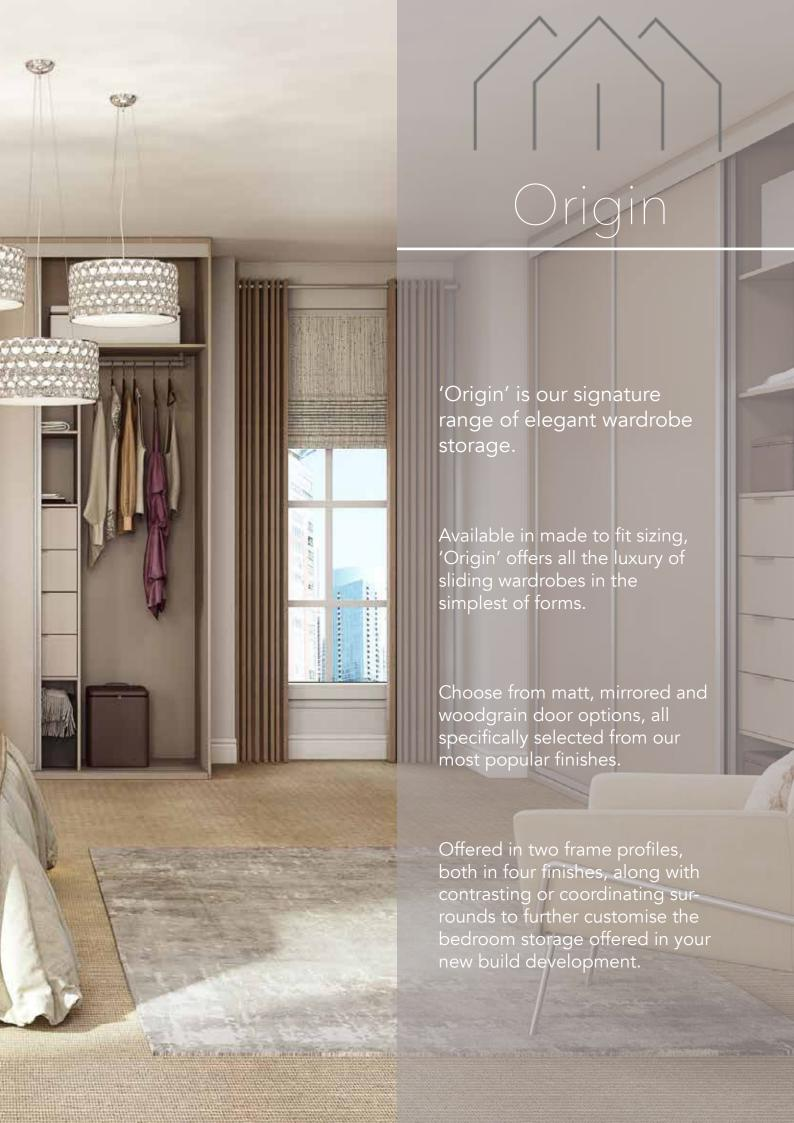
Interior Solutions













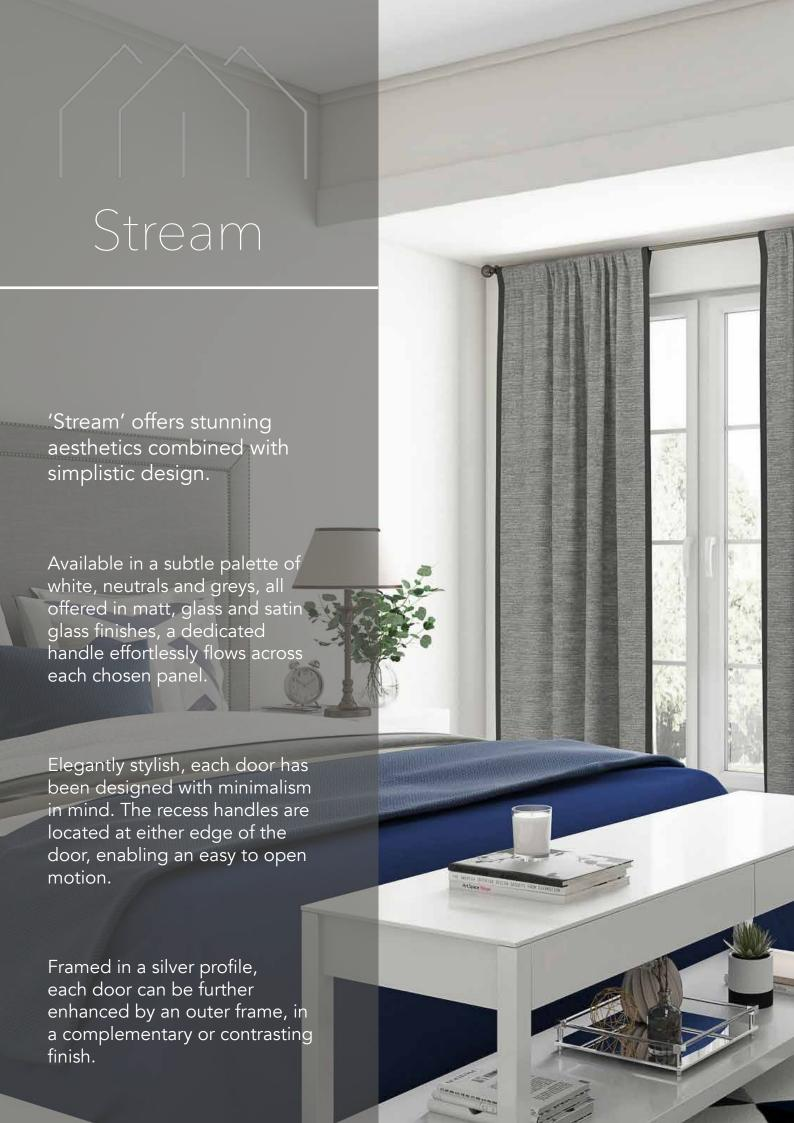
'Fusion' presents a selected range of stylish, pre-designed sliding door combinations, all with designer led touches, perfect for client upgrade options.

Each door panel features a mixture of different textures and materials, in varying horizontal and vertical options.

Customise the bedroom storage for your new build development, by selecting an outer frame to add definition to the wardrobe run.

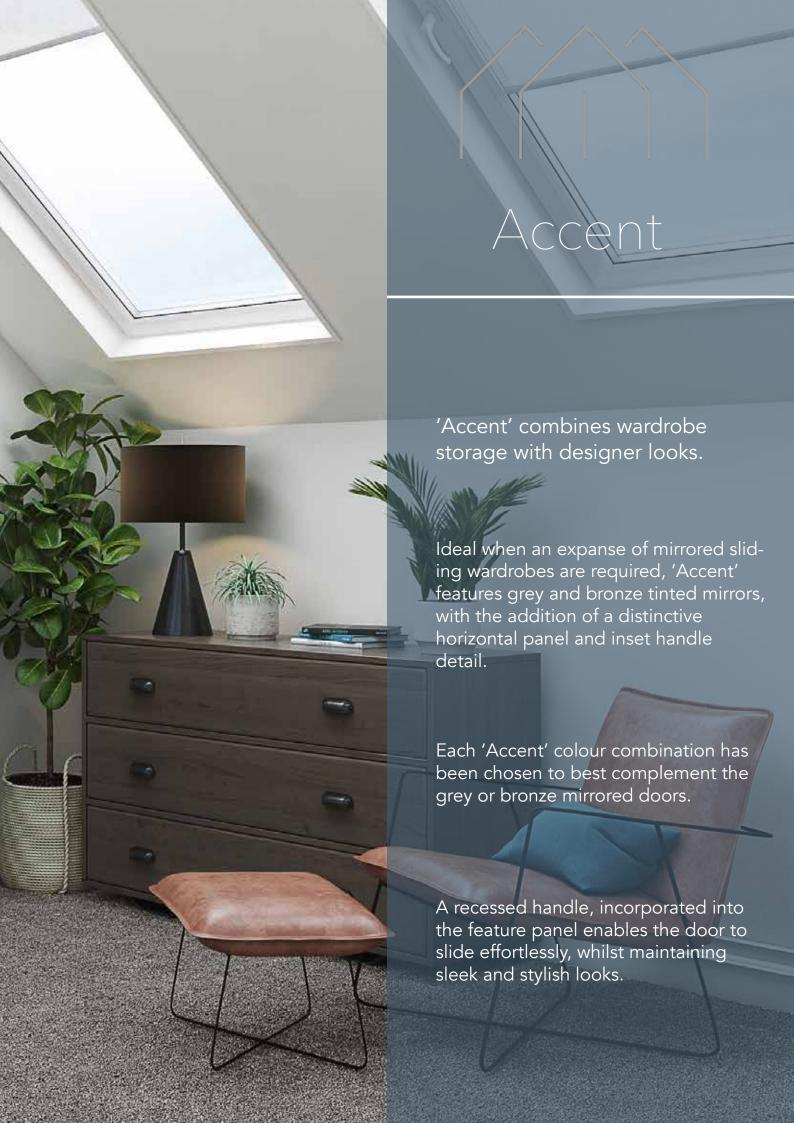














'Define' affords a classic style to any bedroom.

With its distinctive Shaker profile frame, 'Define' is offered in a range of sizes, and is available as either a single panelled door, or with a horizontal feature mirror.

'Define' is all about the door profile, offering a bedroom storage solution with contemporary appeal.

Available in a choice of four matt finishes, each door is framed with a characteristic profile, chosen to coordinate with the selected panels.

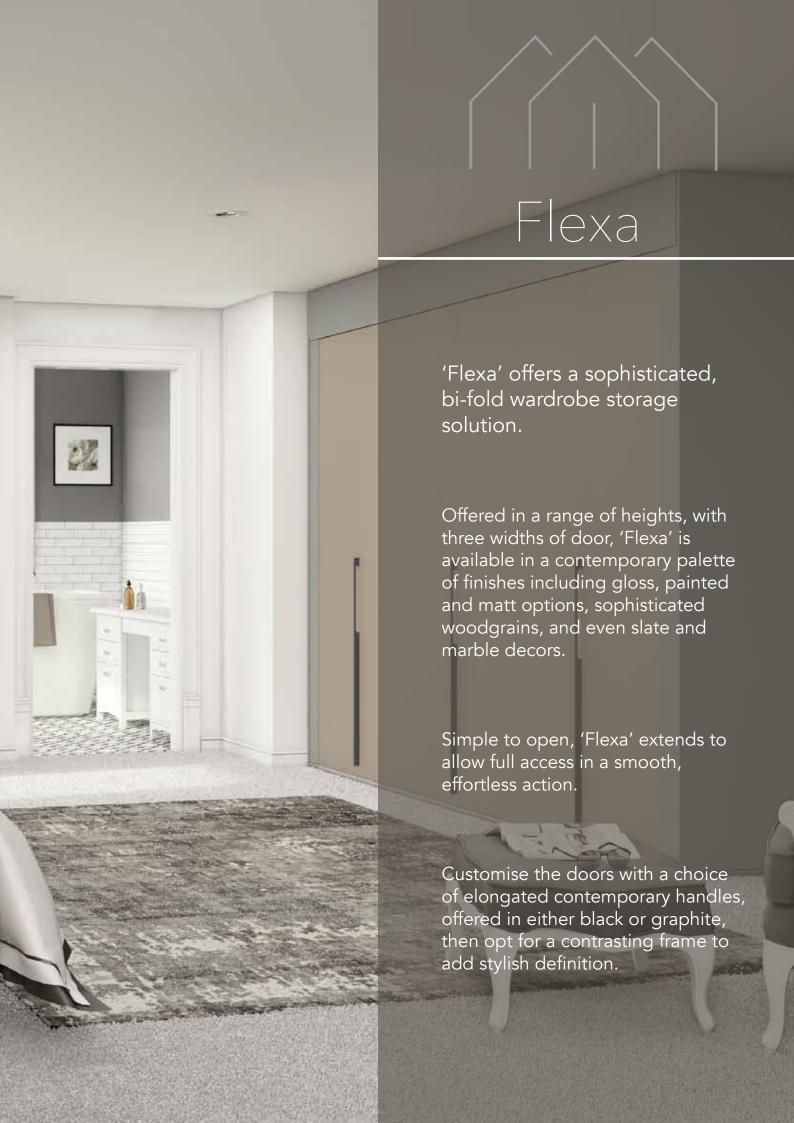


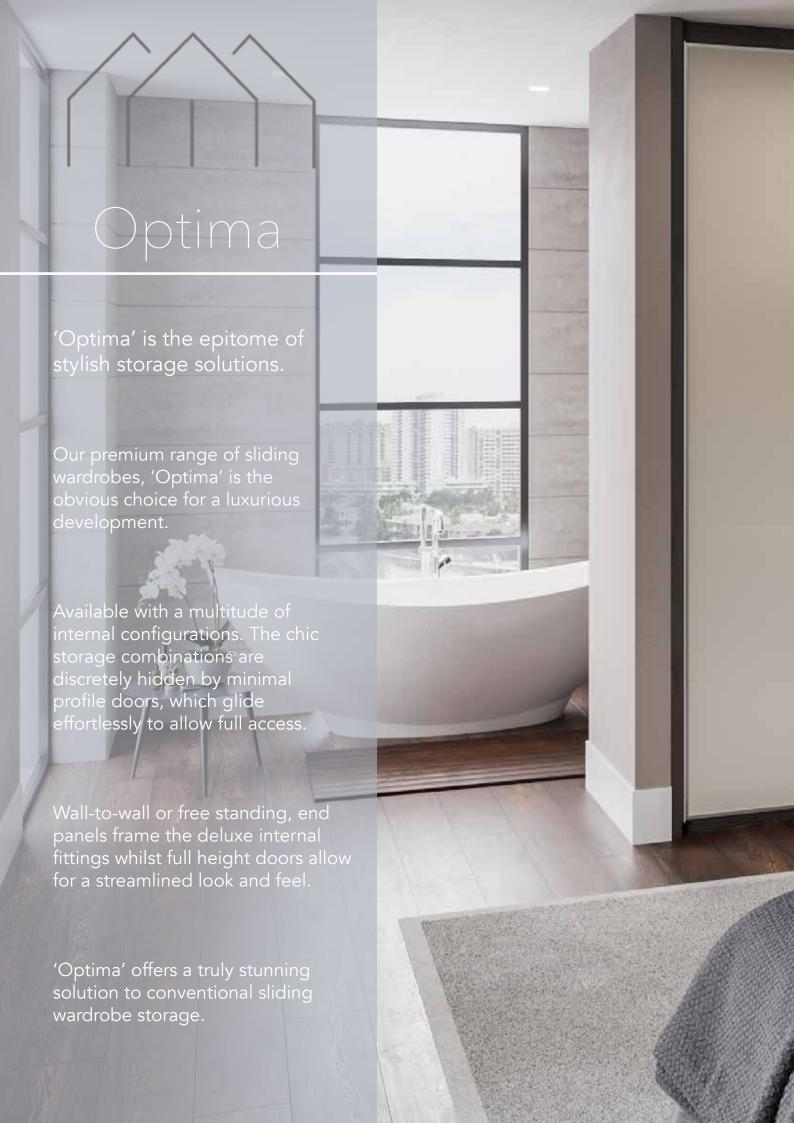














Origin Range

Configurable full panel doors in matt, grained and glass finishes

Dooroptions





Signature or Aurora frames



Frame finishes



Full panel design



Contemporary Greys



Warm Neutrals



Glass finishes

Interior systems























Fusion Range

Curated door design options in pre designed split panel finishes with complementing full panel doors





Fusion GR101



Fusion GR102



Fusion GR103



Fusion GR104



Fusion GR105



Fusion ST200



Fusion ST201



Fusion ST202



Signature and Aurora frame styles are available on all designs Fusion GR have Graphite frames Fusion ST have Stone Grey frames

Interior systems



Interior colour choices



Grey Mail















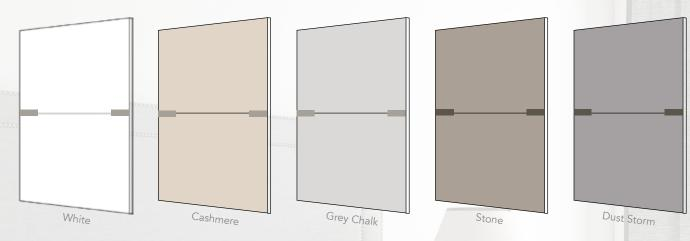






Stream Range

Minimal sightline profile with integrated double handle detail



Contemporary Shades

Available in matt, glass and satin glass finishes

Interior systems









Accent Range

Minimal design frame fused with accent panel handle details

Grey Mirror Doors



Concrete Accent



Levento Accent



Pasadena Accent



Nebraska Accent



Dust Accent



Monument Accent

Bronze Mirror Doors



Vicenza Accent



Truffle Branson Accent



Natural Halifax Accent



Glazed Halifax Accent



Slate Accent



Pebble Accent

Interior systems



Interior colour choices







Define Range

Shaker inspired designs with a broad frame and complementary panel inserts

Cashmere frame



Cashmere Grey Mirror



Cashmere Glass



Grey Mirror

Graphite frame



Dust Matt Grey mirror



Storm Glass



Grey mirro

Stone frame



Stone Matt Grey Mirror



Stone Glass



Grey mirror

White frame



White matt Silver mirror



White Glass



Clear mirror

Interior systems



Interior colour choices







Edge Range


Frameless sliding frontals with design led handle options

Contemporary Shades

Available in matt, painted wood and gloss surface finishes









Modern Classics Matt surface finish







Pebble

Monument

Structured Grains









Glazed Halifax







Levento

Premier Materials

Black Slate

nterior systems





Surface mounted Graphite and Matt Black options





Recessed mounted

Graphite and Matt Black options

Interior colour choices









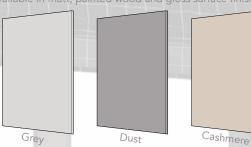
Flexa Range

Bifolding door frontals with design led handle options

Contemporary Shades


Available in matt, painted wood and gloss surface finishes













Structured Grains







Glazed Halifax







Interior systems



Handle Options

Surface mounted
Graphite and Matt Black options 300mm and 1000mm





Interior colour choices

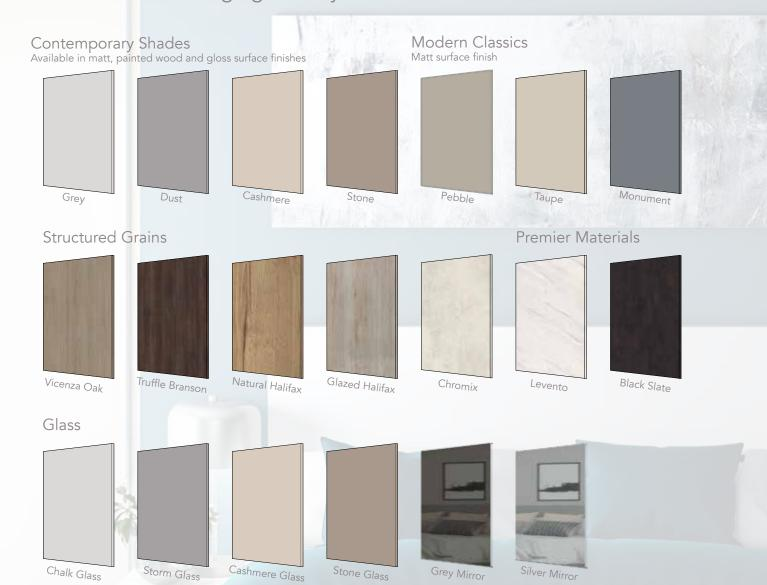






Optima Range

Hanging door systems with full cabinet interiors



Interior systems



Interior colour choices







Interior Solutions









Shelving and Hanging Solutions



Shelf and hanging rail only Maximum width 1350mm



Essential 02

Shelf and hanging rail with central panel supports

No maximum width with the addition of vertical supports



Axis Interiors

Flexible shelving and hanging systems with optional soft closing drawers



Entry level solution without drawers or top shelf Max width 2400mm



Upgraded offer with four soft closing drawers
Max width 2400mm




Combination solution including multiple Axis units, top shelf, soft closing drawers and vertical support panel



Kabinet Interiors

Full carcass modular interior system





Modular carcase interiors designed and specified on a project by project basis.




Specifiers Selection

Specifiers Selection

The core range includes a selection the most popular and on trend decors.

In addtion, an extended selection of brand new to market decors are available for projects in excess of one hundred units.

These decors can be utilised on the Edge, Flexa and Optima door ranges and the Essentials, Axis and Kabinet interiors ranges





The New Build Interiors range is available exclusively through authorised contracting partners. The range can be viewed and projects discussed at three regional specification centres.

North

Kelvin Industrial Estate
East Kilbride
G75 0PZ
0333 577 1612
north@newbuildinteriors.com

Central

Roundwood Industrial Estate
Wakefield
WF5 9SQ
0333 577 1613
central@newbuildinteriors.com

South East

Windmill Ave
Woolpit
Bury Saint Edmunds
IP30 9UP
0333 577 1614
south@newbuildinteriors.com



Sustainability & Environmental Impact

New Build Interiors are committed to minimising the impact of its activities on the environment.

The key points in our strategy to achieve this are:

Minimise waste by evaluating our operating procedures to ensure maximum efficiency.

Minimise any disturbance to the local & global environment.

Recycling our waste and reusing packaging materials returned to us by our installation partners.

Actively promoting recycling internally and amongst our customers.

Source and promote a product range to minimise environmental impact of production and distribution.

New Build Interiors will comply with all relevant environmental legislation.

New Build Interiors will measure its impact on the environment and set targets for ongoing improvement.

Investor in people

The businesses involved in producing and fulfilling the New Build Interiors range put people at the heart of their respective businesses. This people centric approach includes ensuring that training and development opportunities are promoted for all team members and that there is an active involvement in regional apprenticeship schemes.

Accrediation

The New Build Interiors range is available exclusively through authorised and accredited contracting partners. Our partners hold the following regulatory accreditations ensuring industry leading safe working practice standards.







